Candidate name:	

Department of Emergency Medicine

Princess Alexandra Hospital

FELLOWSHIP TRIAL EXAMINATION 2016.1

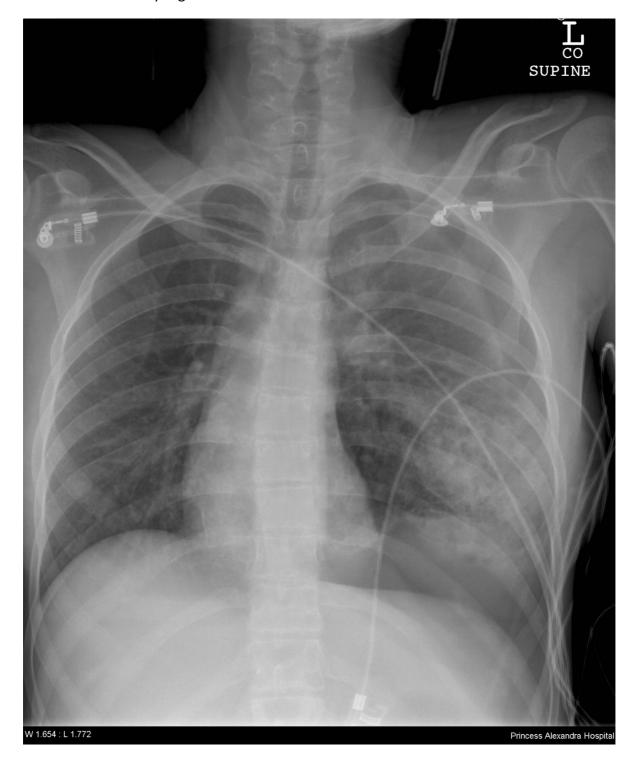
WRITTEN EXAMINATION

SHORT ANSWER QUESTIONS

PROPS BOOKLET

A 25 year old woman has been brought to the ED after a high speed head-on motor vehicle accident.

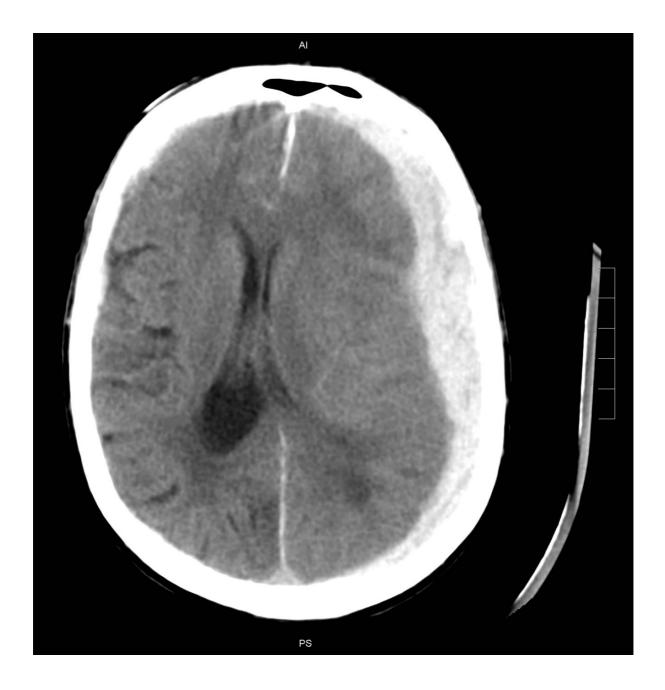
Her initial chest x-ray is given below.



SAQ 1 (continued)

The patient has undergone CT scanning to delineate her injuries.

A slice from her CT head is provided.



A 30 year old man has presented to the ED with a painful, swollen left foot after jumping over a high fence. There are no other injuries.

His x-rays are provided.



Candidate	initials:	

A 41 year old itinerant alcoholic has been brought to the ED with severe epigastric abdominal pain and vomiting.

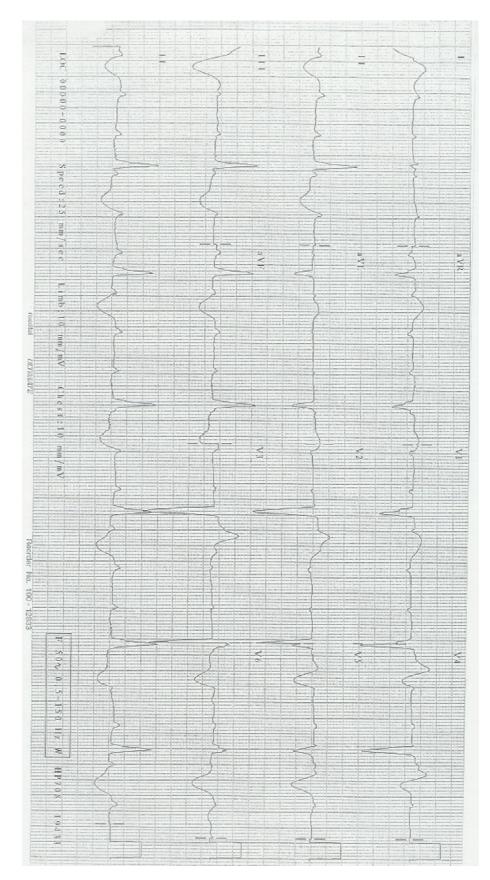
His arterial blood gas, taken on room air, is provided.

	Result	Units	Reference Range
рН	7.17		(7.35 – 7.45)
pCO2	30	mmHg	(35 – 45)
pO2	98	mmHg	(80 – 100)
HCO3	11	mmol/L	(18 – 26)
Na	117	mmol/L	(135 – 145)
К	3.5	mmol/L	(3.2 - 4.5)
Cl	64	mmol/L	(100 – 110)
Ca (ionised)	0.74	mmol/L	(1.15 – 1.32)
Lactate	8.1	mmol/L	(0.5 - 2.2)
Glucose	34.2	mmol/L	(3.0 - 7.8)

	Candidate initials:		
SAQ 4 – NO PROP			
SAQ 5 – NO PROP			

SAQ 6

A 70 year old man has presented to the ED after a syncopal episode.



SAQ 7 – NO PROP			
SAQ 8 – NO PROP			
SAQ 9 – NO PROP			

Candidate initials:

Candidate initials:	
---------------------	--

SAQ 10

A 65 year old man has presented to the ED with shortness of breath.

His chest x-ray is provided.



s:
s:

A 75 year old man has been brought to the ED from his high level care nursing home with abdominal pain.

His abdominal x-ray is provided.

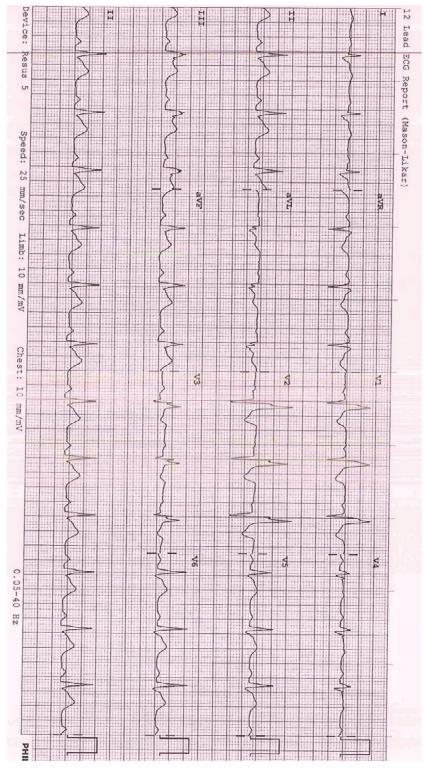


	Candidate initials:
SAQ 12 – NO PROP	

A 56 year old woman has presented to your rural ED with 1 hour of central chest pain. The nearest tertiary centre is 3 hours away.

Her significant history is a myocardial infarction 2 years ago.

Her ECG is provided.

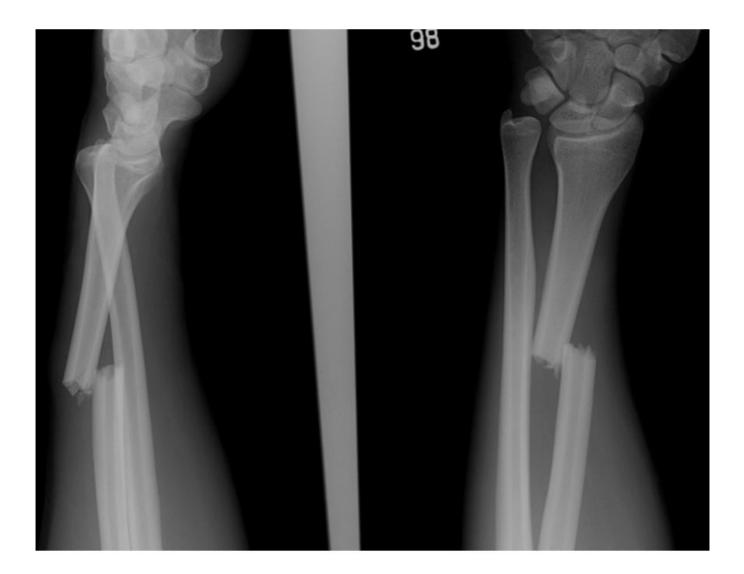


	Candidate initials:
SAQ 14 – NO PROP	

Candidate initials:	

A 20 year old man has presented to the ED after falling off a wall on to his right hand.

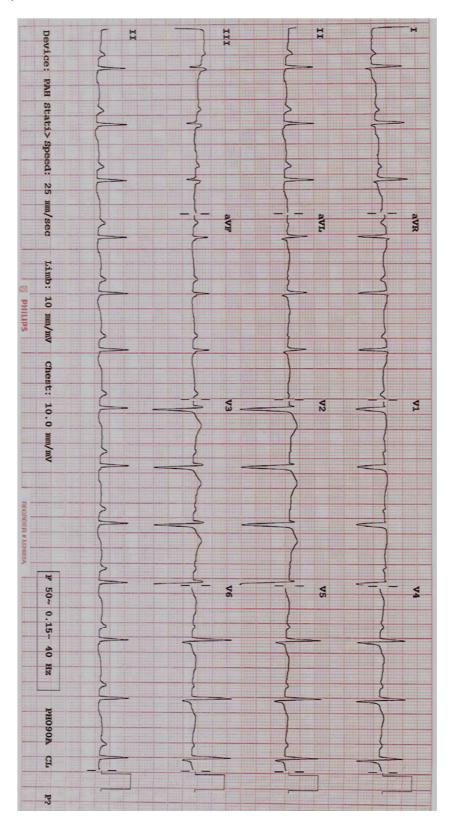
The x-rays of his right forearm are provided.



Candidate initials:	
---------------------	--

A 36 year old man with a history of schizoaffective disorder has presented following a large overdose of citalopram.

His ECG is provided.



Candidate initials:

SAQ 17

A 25 year old woman has presented to the ED with a painful left eye.

Her clinical photograph is provided.



SAQ 18 – NO PROP		
SAQ 19 – NO PROP		
SAQ 20 – NO PROP		

Candidate initials:

Your registrar has called you to resus to help with a patient. An 18 year old male (body weight 80kg) presented in diabetic ketoacidosis, complicated by a prolonged generalised seizure. He has been intubated for airway protection and is currently being sedated and mechanically ventilated, awaiting ICU review.

An arterial blood gas, taken with FiO₂ 1.0, is provided.

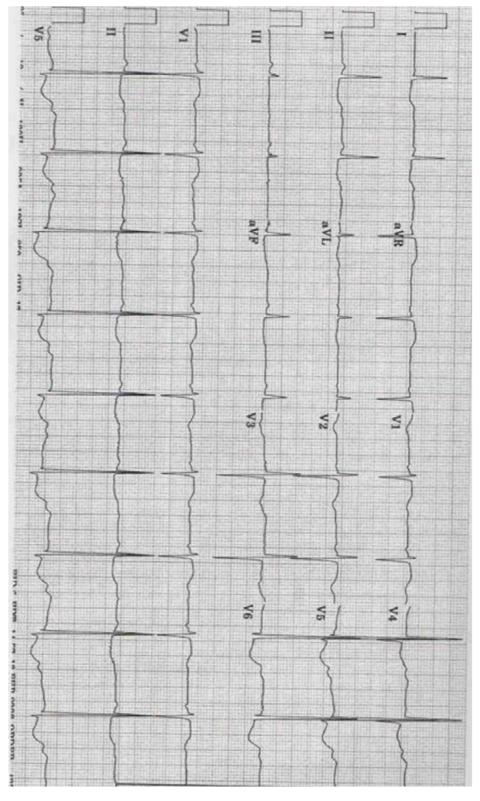
	Result		Reference
рН	7.02		7.35-7.45
PCO2	60	mmHg	30-40
PO2	200	mmHg	60-100
HCO3	11	mmol/L	22-31
BE	15		-3 - +3
Hb	155	mmol/L	120-165
Na	125	mmol/L	135-145
К	6.5	mmol/L	3.5-5.0
Cl	86	mmol/L	98-110
Gluc	35	mmol/L	3.5- 5.5
Lactate	2.5	mmol/L	<2

	Candidate initials:	
SAQ 22 – NO PROP		
SAQ 23 – NO PROP		

Candidate initials:	andidate initials:	
---------------------	--------------------	--

SAQ 24

An 18 year old girl is brought to ED after a collapse. She has a history of anorexia nervosa. Her ECG is provided.



This paper is property of the Princess Alexandra Hospital Emergency Department and should not be distributed or published in any way without written permission

SAQ 25 – NO PROP		
SAQ 26 – NO PROP		
SAQ 27 – NO PROP		

Candidate initials: